

# **AF207**

Arbitrary Broadband Signal Generation
L and S bands
Automatic Test Equipment (ATE)

FMC HPC
Dual 14 bit 2.8 Gsps DAC
Conduction or Air-Cooled





#### **High Speed Data Conversion**

& Signal Processing Solutions

### **AF207**

#### **Applications**

- Test and Measurement
- Radar Transmitter
- Software Defined Radio

#### **Features**

- 2 channels 14-bit, 2.8 Gsps DAC
- External clock and reference input
- Internal low jitter clock generation
- External trigger input and output
- VITA 57 FMC form factor
- Air cooled and Conduction cooled rugged versions
- FPGA firmware cores
- Windows® and Linux® drivers

#### Overview

The AF207 is part of ApisSys' range of modular IOs solutions based on the VITA 57, FPGA Mezzanine Card standard.

The AF207 provides customers with dual channels 14-bit up to 2.8 Gsps DAC capability, ideally suited for test and measurement, Software Defined Radio or Radar Transmitter applications.

The AF207 DAC channels are AC coupled with an output bandwidth wider than 5 GHz for a full scale signal of -4 dBm (400 mVpp).

The AF207 provides an internal ultra low jitter clock generation and can be used with either an external clock or an external reference for higher flexibility.

The AF207 features an external trigger input and an external trigger output used to synchronize processing with external events.

The AF207 is fully supported on ApisSys 3U VPX FPGA processing engines.

## 14-bit 2.8 Gsps Digital-Analog Converters

The AF207 Digital to Analog conversion is performed by two Analog Devices AD9129 14-bit 2.8 Gsps DAC.

The DACs can be used with x2 interpolator for improved performances with 5.6 Gsps DAC update rate.

The AF207 provides two front panel SSMC connectors for the analog outputs.

The output signals are single ended AC coupled with an output bandwidth from 1 MHz to more than 5 GHz with -4 dBm output level.

#### Clock

The AF207 provides an internal ultra low jitter clock generator locked on a 100 MHz internal reference.

The AF207 provides a front panel SSMC connector for an external reference from 10 to 100 MHz and a front panel SSMC connector for an external clock input from 500 MHz to 2.8 GHz.

Estimated jitter from the internal clock generation (including 100 MHz reference and clock distribution) is below 200 fs for a 2.8 GHz clock. Added jitter on external clock is lower than 100 fs.

#### **Trigger and Synchronization**

The AF207 provides a front panel SSMC connector for an external trigger input and one front panel SSMC connector for an external trigger output.

The trigger input and output signals are buffered with ultrafast PECL buffers.

#### FMC interface

The AF207 features a VITA 57 - FMC (FPGA Mezzanine Card) compliant interface.

The FMC uses High Pin Count (HPC) interface with 1.8V or 2.5V Vadj.

The FMC MGT interfaces are unused.

#### **Firmware**

The AF207 comes with a firmware package which includes VHDL cores allowing control and communication with all AF207 hardware resources.

A base design is provided which demonstrates the use of the AF207 and gives users a starting point for firmware development.

The AF207 firmware package is supported on the Xilinx ISE® 14 and VIVADO 2014.2 design suite and later versions.

The AF207 firmware package has been fully validated on AV108 and other ApisSys FMC carrier products.

#### Software


The AF207 is delivered with a control software compatible with AV108 and other ApisSys FMC carrier products.

An application example is provided as source code.

#### Ruggedization

The AF207 is delivered in air cooled and conduction cooled standard or rugged versions for use in severe environmental conditions.

Standard VITA 47 supported ruggedization levels are EAC4, EAC6 and ECC3.



#### Specifications

#### **Analog Outputs**

- Output coupling: AC
- Full power bandwidth: > 5.0 GHz
- Full scale : -4 dBmImpedance: 50 OhmsConnector: SSMC

#### Digital - Analog Conversion

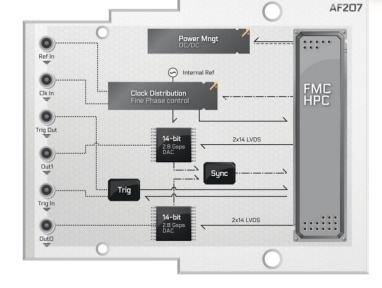
- Dual channel
- Resolution: 14 bit
- Sampling Frequency 500MHz to 2.8 GHz

#### Sampling Performances

- 2.8 Gsps, Fout: 800 MHz, -1dBFS, baseband:
- Noise Density: -155 dBm/Hz
  SFDR: 60 dBc
  Clock spur: -85 dBc (Fc/2)
- 2.8 Gsps, Fout: 1.6 GHz, -1dBFS, mix-mode:
  - Noise Density: -154 dBm/Hz
    SFDR: 59 dBc
    Clock spur: -81 dBc (Fc/2)
    Clock spur: -55 dBc (Fc)
- 2.8 Gsps, Fout: 2.5 GHz, -1dBFS, mix-mode:
  - Noise Density: -152 dBm/HzSFDR: 67 dBc

#### Clock

- Internal low jitter clock:
  - 500 MHz to 2.8 GHz GHz
  - Internal jitter: < 200 fs
- External Input Clock:
  - frequency: 500 MHz to 2.8 GHz
  - Level: 10 dBm to 15 dBm
  - Added jitter (Ext clock) < 100 fs
  - Connector: SSMC, 50 Ohms
- External reference:
  - frequency: 10 MHz to 100 MHz
  - Level: 10 dBm to 15 dBm
  - Connector: SSMC, 50 Ohms



#### Trigger

- External trigger Input
- External Input: 0V to 2Vp
- Connector: SSMC, 50 Ohms
- External Trigger Output
- External Input: 0V to 2Vp
- Connector: SSMC

#### FMC interface

- HPC:
  - LA(0:33): LVDS 1.8V or 2.5V
  - HA(0:23): LVDS 1.8V or 2.5V
  - HB(0:21): LVCMOS 1.8V or 2.5V

#### Software support

- Software and Application example:
- Windows and Linux

#### Firmware support

- VHDL cores for all hardware resources
- Base design
- Supported by Xilinx ISE 14, VIVADO 2014.2 and later

#### Ruggedization

- As per VITA 47:
- Air cooled : EAC4 and EAC6Conduction cooled : ECC3

#### Power dissipation

- +12V: 0.3 A max (4.0W)
- VADJ (1.8V or 2.5V): 0.1 A max (0.3W)
- +3.3V: 1.3 A max (4.2W)
- +3.3VAUX: 0.1 A max (0.4W)

#### Weight

- Air cooled: 50g
- Conduction cooled: 55g

#### Ordering information

Part Number		AF207	_	гг
Ruggedization level	Air Standard		-	AS
	Air Rugged		-	AR
	Conduction Standard		-	CS




# High Speed Data Conversion & Signal Processing Solutions

Ruggedization levels

	Air flow, Standard AS (VITA 47 EAC4)	Air flow, Rugged AR (VITA 47 EAC6)	Conduction Standard CS (VITA 47 ECC3)	Conduction Rugged CR (VITA47 ECC4)
Operating Temperature	0°C to +55°C (8 CFM airflow at sea level)	-40°C to +70°C (8 CFM airflow at sea level)	-40°C to +70°C (Card Edge)	-40°C to +85°C (Card Edge)
Non Operating Temperature	-40°C to +85°C	-50°C to +100°C	-50°C to +100°C	-55°C to +105°C
Operating Vibration (Random)	5Hz - 100Hz +3 dB/octave 100Hz-1kHz = 0.04 g <sup>2</sup> /Hz 1kHz - 2kHz -6 dB/octave	5Hz - 100Hz +3 dB/octave 100Hz-1kHz = 0.04 $g^2$ /Hz 1kHz - 2kHz -6 dB/octave	5Hz - 100Hz +3 dB/octave 100Hz-1kHz = 0.1 g <sup>2</sup> /Hz 1kHz - 2kHz -6 dB/octave	5Hz - 100Hz +3 dB/octave 100Hz-1kHz = 0.1 g²/Hz 1kHz - 2kHz -6 dB/octave
Operating Shock	20g, 11 millisecond, half- sine	20g, 11 millisecond, half- sine	40g, 11 millisecond, half- sine	40g, 11 millisecond, half- sine
Operating Relative Humidity	0% to 95% non-condensing	0% to 95% non-condensing	0% to 95% non-condensing	0% to 95% non-condensing
Operating Altitude	@ 0 to 10,000 ft with adequate airflow	@ 0 to 30,000 ft with adequate airflow	@ 0 to 30,000 ft	@ 0 to 60,000 ft
Conformal Coating	No	Optional (default acrylic AVR80)	Yes (default acrylic AVR80)	Yes (default acrylic AVR80)

# www.apissys.com





Archamps Technopole 60 rue Douglas Engelbart Bâtiment ABC1 entrée A 74160 Archamps, France

Phone: +33 4 50 36 07 58 Fax: +33 4 50 36 05 29